

FM11YX and external voltage disconnection event

These instructions are used to help a customer understand how to configure FM11YX device (with new base firmware ver. 01.17.XX) in order to generate an event, if external power supply was disconnected.

External voltage I/O event configuration.

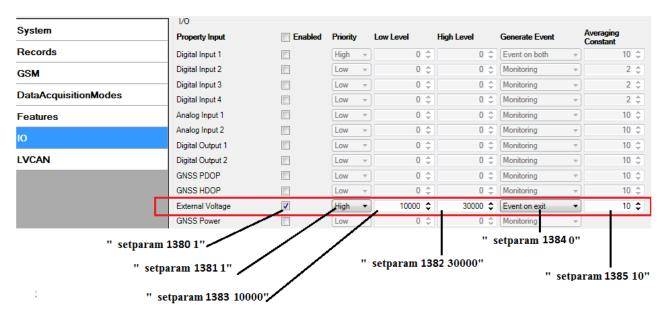


Figure 1. External voltage I/O event configuration window

With this configuration, event will be generated and sent to server immediately, when device external power becomes less than 10 V DC.

External voltage SMS event configuration.

When External voltage event configuration is done, you can configure device to send SMS your phone number. How to prepare device, is showed in Figure 2 and Figure 3.

External voltage I/O element SMS event configuration structure (ID=110):

SMS Format: setparam X Y,W,Z

X - ID

Y – Enable/Disable (1/0)

W - Telephone number INDEX (ID 150 - INDEX 0; ID151 - INDEX 1, ...)

Z – SMS Text



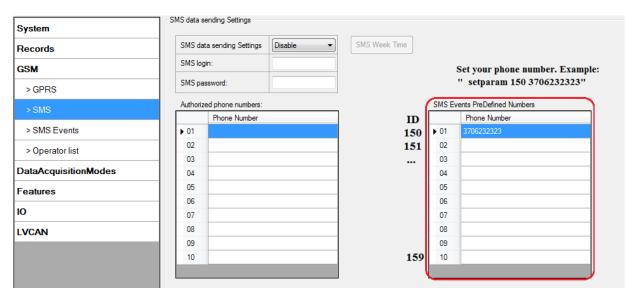
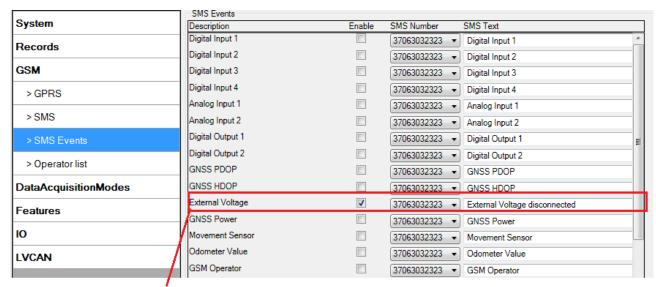


Figure 2. SMS Events Predefined numbers list configuration



Example:

" setparam 110 1,0,External Voltage disconnected"

Figure 3. External voltage SMS event configuration